

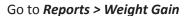
## Weight Gain Report

This report calculates the weight gain for any animal that has at least two weights recorded.

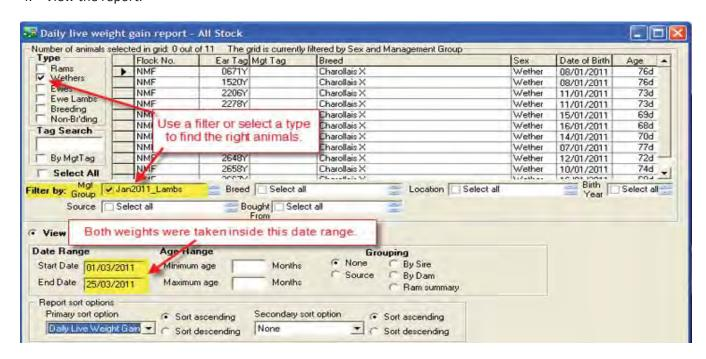
Note: FarmWorks will accept either imperial (lbs) or metric (Kg). If using lbs ignore the "Kg" symbol on weight fields.

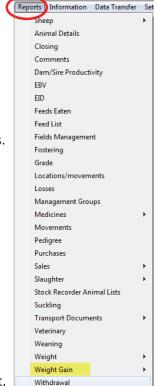
## Use this report to find:

- Lamb growth rates to identify above-average and below-average individuals.
- Lamb growth rates to evaluate your feed rations.
- Weight loss and gain to monitor body condition of your breeding stock.
- Compare growth rates of lambs from different sires or bought from different sources.



- 1. Use the filters to find the animals you want, or tick the *Type* box to refine your search.
- 2. This report calculates weight gain between a start date and an end date. If you don't specify a date range then the program will use birth weight as the first weight, and the end weight as the very last weight recorded for that animal.
- 3. Use the Grouping options to compare sires, dams or for a *Sire Summary* of their offspring's rate of gain.
- 4. View the report.









## Daily Live Weight Gain filtered by Ewe Lambs and Management Group (Jan2011\_Lambs)

| Tag Number            | Management Tag | Sex      | Start Date   | End Date   | Start Wgt | End Wgt   | DLWG |
|-----------------------|----------------|----------|--------------|------------|-----------|-----------|------|
| NMF 2123Y             |                | Ewe lamb | 03/03/2011   | 25/03/2011 | 39.00     | 51.00     | 0.55 |
| NMF 2150Y             |                | Ewe lamb | 03/03/2011   | 25/03/2011 | 48.00     | 61.00     | 0.5  |
| NMF 2789Y             |                | Ewe lamb | 03/03/2011   | 25/03/2011 | 42.00     | 55.00     | 0.5  |
| NMF 2567Y             |                | Ewe lamb | 03/03/2011   | 25/03/2011 | 39.00     | 54.00     | 0.6  |
| NMF 2025Y             |                | Ewe lamb | 03/03/2011   | 25/03/2011 | 56.00     | 72.00     | 0.7  |
| NMF 2071Y             |                | Ewe lamb | 03/03/2011   | 25/03/2011 | 54.00     | 72.00     | 0.8  |
| NMF 2305              |                | Ewe lamb | 03/03/2011   | 25/03/2011 | 51.00     | 69.00     | 0.8  |
| NMF 2411Y             |                | Ewe lamb | 03/03/2011   | 25/03/2011 | 47.00     | 66.00     | 0.8  |
| NMF 2187Y             |                | Ewe lamb | 03/03/2011   | 25/03/2011 | 58.00     | 80.00     | 1.0  |
| Grand Total of Animal | s 9            |          | Average Days | 22         | Aver      | age DLWG: | 0.74 |

Note: Some reports in FarmWorks (like the Weight Gain Report) are printed in a land-scape orientation and the last column may not be visible. This is because FarmWorks is a British program and European paper sizes are different than North American. Set the paper size in your printer to A4, not Letter, and the report should print normally.

| Tag Number        | Management Tag | Dam Tag   | Sex       | Start Date     | End Date   | Start Wgt | End Wgt   | DLWG |
|-------------------|----------------|-----------|-----------|----------------|------------|-----------|-----------|------|
| Sire tag: AB IDF1 |                | Chemin    | CALLED TO | Contractive of | Name To C  | 17.       | -A. L     |      |
| AB 3577           |                | AB 000275 | Wether    | 06/03/2008     | 08/07/2008 | 7.50      | 51,36     | 0.38 |
| AB 3668           |                | AB 000309 | Wether    | 10/03/2008     | 26/08/2008 | 5.80      | 57.27     | 0.30 |
| AB 3713           |                | AB 000321 | Wether    | 14/03/2008     | 25/08/2008 | 5.10      | 52.73     | 0.29 |
| AB 3749           |                | AB 000369 | Wether    | 26/03/2008     | 26/08/2008 | 6.10      | 57.73     | 0.34 |
| Total No Animals  | 4              |           |           | Average Days   | 153        | Aver      | age DLWG: | 0.32 |
| Sire tag: AB IDF2 |                |           |           |                |            |           |           |      |
| AB 3374           |                | AB 000334 | Wether    | 25/02/2008     | 08/07/2008 | 5.00      | 57 73     | 0.39 |
| AB 3375           |                | AB 000334 | Wether    | 25/02/2008     | 29/07/2008 | 4.50      | 50.00     | 0.29 |
| AB 3378           |                | AB 000377 | Wether    | 25/02/2008     | 29/05/2008 | 4.90      | 38.56     | 0.36 |
| AB 3421           |                | AB 000352 | Wether    | 27/02/2008     | 08/07/2008 | 6.50      | 54.55     | 0.36 |
| AB 3444           |                | AB 000308 | Wether    | 28/02/2008     | 31/03/2008 | 5.20      | 13.43     | 0.26 |
| AB 3579           |                | AB 000305 | Wether    | 06/03/2008     | 25/08/2008 | 5.00      | 42.86     | 0.22 |
| AB 3580           |                | AB 000305 | Wether    | 06/03/2008     | 04/04/2008 | 5.00      | 7.35      | 0.08 |
| AB 3685           |                | AB 000378 | Wether    | 10/03/2008     | 26/08/2008 | 5.70      | 50.00     | 0.26 |
| AB 3738           |                | AB 000382 | Wether    | 18/03/2008     | 29/07/2008 | 3.60      | 55.91     | 0.39 |
| AB 3743           |                | AB 000260 | Wether    | 18/03/2008     | 25/08/2008 | 4.30      | 53.64     | 0.31 |
| AB 3744           |                | AB 000260 | Wether    | 18/03/2008     | 26/08/2008 | 5.00      | 60.45     | 0.34 |
| AB 3750           |                | AB 000368 | Wether    | 28/03/2008     | 29/05/2008 | 5.80      | 16.78     | 0.18 |
| AB 3754           |                | AB 000368 | Wether    | 28/03/2008     | 26/08/2008 | 4.60      | 48.18     | 0.29 |
| AB 3755           |                | AB 000368 | Wether    | 28/03/2008     | 26/08/2008 | 5.60      | 55.00     | 0.33 |
| Total No Animals  | 14             |           |           | Average Days   | 124        | Aug       | age DLWG: | 0.29 |

| Sire tag | number | Management Tag | Total Number of Animals | Average Days | Average DLWG |
|----------|--------|----------------|-------------------------|--------------|--------------|
| AB       | SUF3   |                | 16                      | 140          | 0.37         |
| AB       | SUF 5  |                | 11                      | 129          | 0.34         |
| AB       | SUF1   |                | 18                      | 136          | 0.34         |
| AB       | SUF2   |                | 15                      | 131          | 0.31         |
| AB       | SUF 4  |                | 14                      | 136          | 0.19         |